PT Series Filters - Order Today, SHIP TODAY at www.ConnectorSpecialists.com





aerospace
climate control
electromechanical
filtration
fluid & gas handling
hydraulics
pneumatics
process control
sealing & shielding





PT Series

Tank Top Filters





Applications

Together we can...

Preserve the environment. Minimize waste and promote energy efficiency.

Achieve worldwide filtration solutions.

Build global confidence.

Redefine new limits.
Forge ahead with advanced technology.

Keep contamination under control.

Reduce maintenance costs.

Enhance total system reliability. Focus on customer satisfaction.

Reach optimum potential. Drill to greater depths.

...engineer your success.



The new PT series filter is available in two diameters and three lengths for flow ranges from 5-50 gpm. The PT2 and PT4 filter cartridges utilize Microglass media in 2, 5, 10 and 20 microns for the industry's best particle removal efficiency and retention.

This unique design simply threads into a ported weld ring or flange, which can be bolted to a metal reservoir.

The disposable filter cartridge is a single-piece construction, which incorporates the nylon cover and integral 25 psi bypass valve. The flow path is inside-out and requires no special tools for service.

This concept assures minimal installation costs with the least space requirements for return line applications.

Typical Applications

- Turf Maintenance
- Material Handling
- Aerial Lifts
- Fan Drive

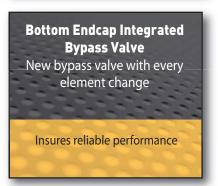


The PT Series filter combines high efficiency Microglass filtration with low cost installation featured in a new patented element design.











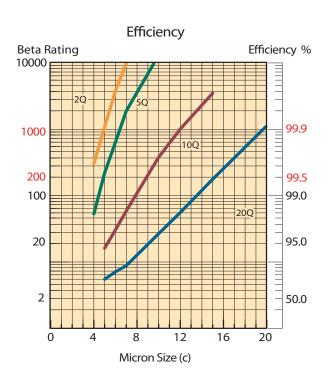


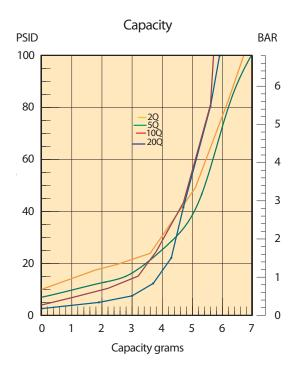


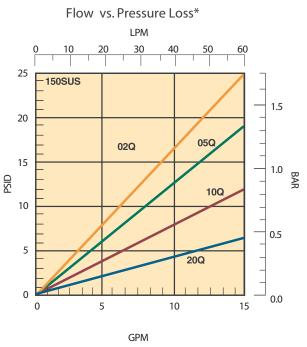




PT2-1 Element Performance



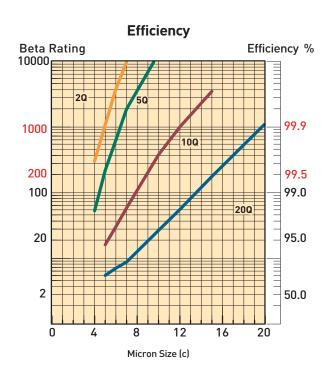


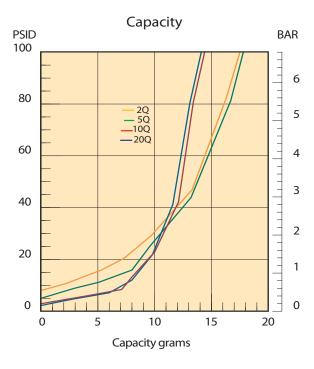


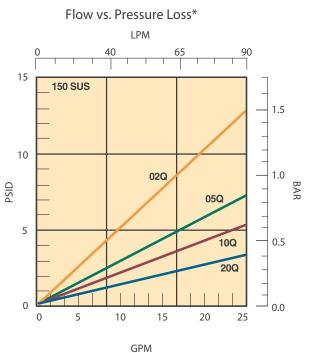


Results typical from Multi-pass tests run per test standard ISO 16889 @ 10 gpm to 100 psid terminal - 10 mg/L BUGL. Refer to Appendix on pages 264-265 for relationship to test standard ISO 4572.

PT2-2 Element Performance





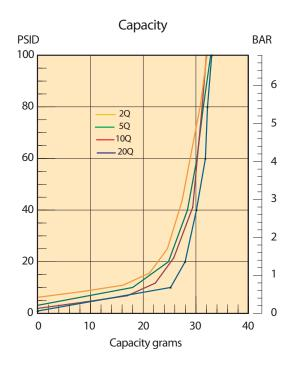




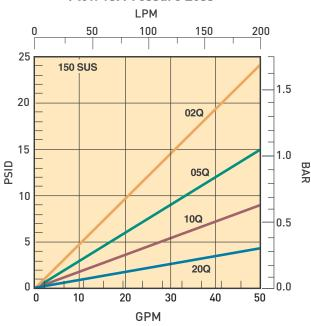
Results typical from Multi-pass tests run per test standard ISO 16889 @ 15 gpm to 100 psid terminal - 10 mg/L BUGL. Refer to Appendix on pages 264-265 for relationship to test standard ISO 4572.

PT4-1 Element Performance





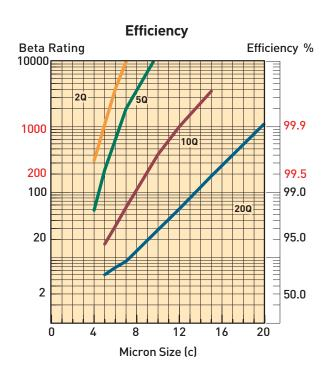


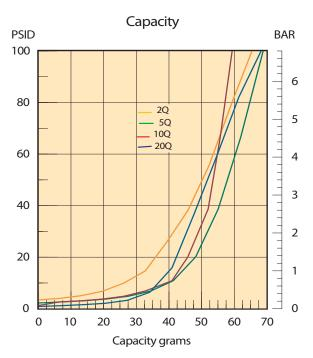




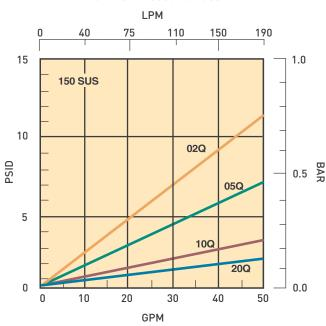
Results typical from Multi-pass tests run per test standard ISO 16889 @ 15 gpm to 100 psid terminal - 10 mg/L BUGL. Refer to Appendix on pages 264-265 for relationship to test standard ISO 4572.

PT4-2 Element Performance





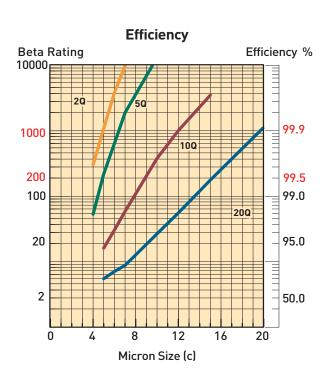
Flow vs. Pressure Loss*

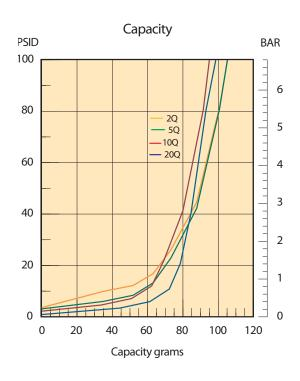




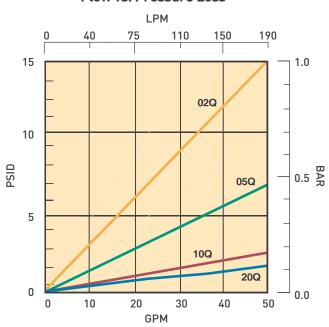
Results typical from Multi-pass tests run per test standard ISO 16889 @ 30 gpm to 100 psid terminal - 10 mg/L BUGL. Refer to Appendix on pages 264-265 for relationship to test standard ISO 4572.

PT4-3 Element Performance





Flow vs. Pressure Loss*

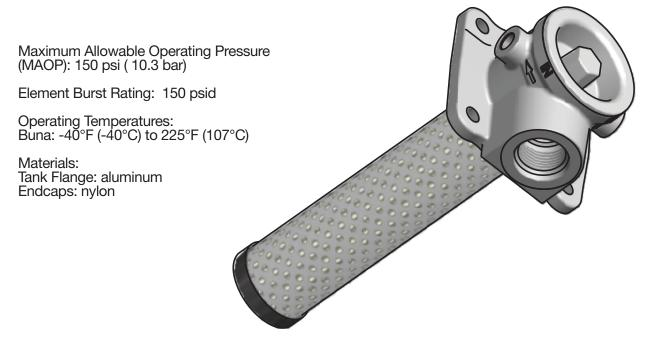


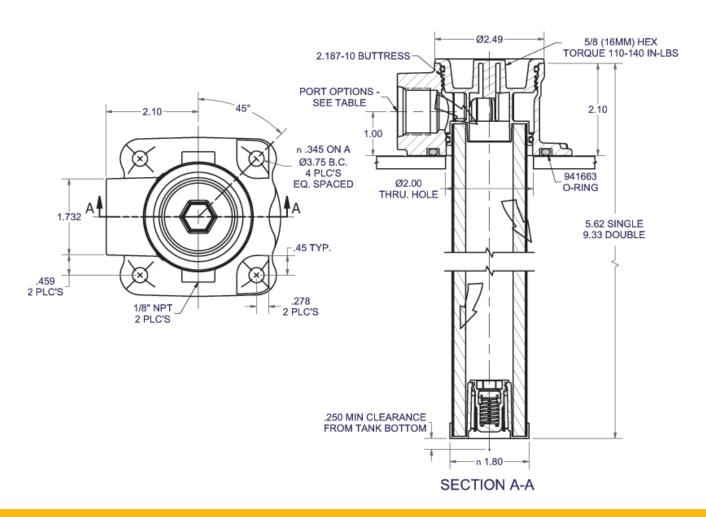


Results typical from Multi-pass tests run per test standard ISO 16889 @ 45 gpm to 100 psid terminal - 10 mg/L BUGL. Refer to Appendix on pages 264-265 for relationship to test standard ISO 4572.

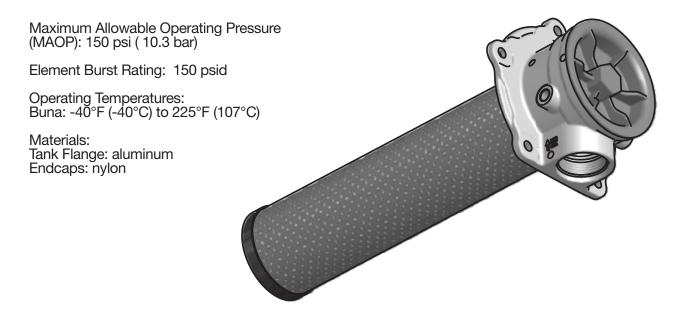
^{*}Note: Pressure drop calculations are based on SAE-16 porting.

Specifications - PT2





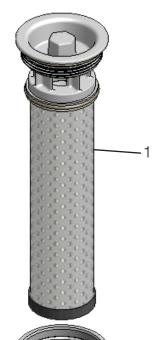
Specifications - PT4




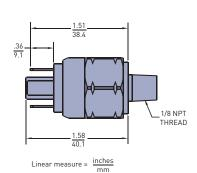
Drawings are for reference only. Contact factory for current version. 1/8-27 PTF 2 PLC'S REF. Ø4.06 3.500-10 BUTTRESS PORT OPTIONS SEE TABLE 2.41 2.70 15/16 (24MM) HEX 941664 TORQUE 200-240 IN-LBS Ø3.33 O-RING THRU. HOLE 6.20± .060 SINGLE 9.79± .060 DOUBLE 2.045 14.55 ± .060 TRIPLE 90 DIA FLAT 5 PLC'S 369 Ø.345 ON A Ø5.50 B.C. 1/8-27 PTF 5 PLC'S 2 PLC'S EQ. SPACED .400 MIN CLEARANCE FROM TANK BOTTOM Ø3.09 **SECTION A-A**

PT2 Parts List

INDEX	PART DESCRIPTION	PART NUMBER
1	PT2-1-02Q-25 psid bypass	936750
	PT2-1-05Q-25 psid bypass	936751
	PT2-1-10Q-25 psid bypass	936752
	PT2-1-20Q-25 psid bypass	936753
	PT2-2-02Q-25 psid bypass	936754
	PT2-2-05Q-25 psid bypass	936755
	PT2-2-10Q-25 psid bypass	936756
	PT2-2-20Q-25 psid bypass	936757
2	PT2 DIE CAST SAE-12 (1.062-12 UN-2B)	941423
	PT2 DIE CAST SAE-16 (1.312-12 UN-2B)	941424
	PT2 DIE CAST 3/4" NPT (.750-14 NPTF-1)	941425
	PT2 DIE CAST 1" NPT (1.000-11.5 NPTF-1)	941427
	PT2 DIE CAST G3/4" BSPF	941903
	PT2 DIE CAST G1" BSPF	941904
3	O-RING	941663
4	1/8-27 PIPE PLUG	900782
5	1/8-27 PRESSURE GAUGE	936912



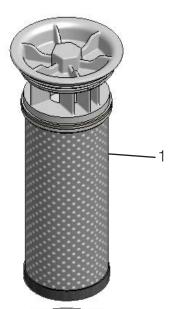


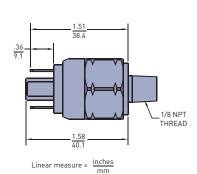


Pressure Switch (926923)

PT4 Parts List

INDEX	PART DESCRIPTION	PART NUMBER
1	PT4-1-02Q-25 psid bypass	936742
	PT4-1-05Q-25 psid bypass	936743
	PT4-1-10Q-25 psid bypass	936744
	PT4-1-20Q-25 psid bypass	936745
	PT4-2-02Q-25 psid bypass	936746
	PT4-2-05Q-25 psid bypass	936747
	PT4-2-10Q-25 psid bypass	936748
	PT4-2-20Q-25 psid bypass	936749
	PT4-3-02Q-25 psid bypass	936876
	PT4-3-05Q-25 psid bypass	936877
	PT4-3-10Q-25 psid bypass	936878
	PT4-3-20Q-25 psid bypass	936879
2	PT4 DIE CAST SAE-16 (1.312-12 UN-2B)	941417
	PT4 DIE CAST SAE-20 (1.625-12 UN-2B)	941448
	PT4 DIE CAST 1" NPT (1.000-11.5 NPTF-1)	941449
	PT4 DIE CAST 1 1/4" NPT (1.250-11.5 NPTF-1)	941450
	PT4 DIE CAST G1" BSPF	941905
	PT4 DIE CAST G1 1/4" BSPF	941906
3	O-RING	941664
4	1/8-27 PIPE PLUG	900782
5	1/8-27 PRESSURE GAUGE	936912





Pressure Switch (926923)



How to Order

Select the desired symbol (in the correct position) to construct a model code. Example:

BOX 1	BOX 2	вох з	BOX 4	BOX 5	BOX 6	BOX 7	BOX 8
PT2	1	10Q	В	G	G	516	1

BOX 1: Filter Series ¹		
Symbol	Description	
PT2	Tank top filter	
PT4	Tank top filter	

BOX 2: E Symbol	lement Length Description
1	Single
2	Double
3	Triple (Avail. on PT4 only)
Consult factions	ctory for additional element

BOX 3: Me	dia Code
Symbol	Description
02Q	Microglass III, 2 micron
05Q	Microglass III, 5 micron
10Q	Microglass III, 10 micron
20Q	Microglass III, 20 micron

BOX 4: Seals		
Symbol	Description	
В	Nitrile (NBR)	
V	Fluorocarbon (FKM)	

BOX 5: Inc	********
Р	Port plugged
G	Pressure Gauge, 25 psi
S	Pressure Switch

BOX 6: Bypass		
Symbol	Pressure Setting	
G	25 PSI (1.7 bar)	

BOX 7: Ports		
Symbol	Description	
	PT2	
G12	G¾" BSPP	
G16	G1" BSPP	
N12	3/4" NPT	
N16	1"NPT	
S12	SAE-12	
S16	SAE-16	
	PT4	
G16	G1"BSPP	
G20	G1¼" BSPP	
N16	1"NPT	
N20	11/4"NPT	
S16	SAE-16	
S20	SAE-20	

BOX 8: Options		
Symbol	Description	
1	None	
W^2	Steel weld ring	

Notes:

- 1. The filters include the element you select already installed.
- When "W" is selected in Box 8, the PT2 port options are "N12" and "S12"; the PT4 port options are "N16" and "S16".

Please note the bolded options reflect standard options with a reduced lead-time. Consult factory on all other lead-time options.

